A joint collaboration between Stark County Public Health Agencies:

Alliance City Health Department Massillon City Health Department

Canton City Public Health Stark County Health Department

Stark County, Ohio November 10, 2020 Epi Report

COVID-19 Snapshot Stark County, Ohio as of 11:15am November 10, 2020 Stark County is currently at a Level 3 (Red) Status as indicated by the Ohio Public Health Advisory System-Indicators 1, 2, 3, 4 & 5 were met.
For information on the Ohio Public Health Advisory System, please visit: https://coronavirus.ohio.gov/wps/portal/gov/covid-19/public-health-advisory-system/

Confirmed Cases

Total: 5213

Active/Open Cases: 2741

Closed: (includes Deaths) 2472

Closed due to Death: 185

Probable Cases

Total:

Active/Open Cases: 296

Closed: (includes Deaths) 222

Closed due to Death: 5

Hospitalized Confirmed &

Probable Cases

Yes: (includes ICU)

> Yes, ICU: 92

Discharged: (includes 82 Deaths) 332

Age Range

Confirmed Cases: <1-108

Hospitalized in Confirmed Cases: 8-105

Deaths in Confirmed Cases: 51-108

All data contained is preliminary and is subject to change as more information is reported to Ohio Department of Health (ODH). Data presented in this document is based on data as of 11.10.2020 11:15am (for Stark County data) and/or 2:00pm (for Ohio data). Cases from previous days are likely to change as more information is entered. Caution should be exercised as data is subject to change. Numbers may differ from ODH depending on time data was accessed.

For questions regarding this report, please contact: Amanda Archer, MPH aarcher@cantonhealth.org Jessica Boley, RD, LD jboley@cantonhealth.org Chelsea Sadinski, MPH SadinskiC@starkhealth.org













Stark County Epi Situational Report - COVID-19 Table 1 as of: 11/10/2020 2:00PM

Next report scheduled: 11/13/2020

Cases Reported to Stark LHDs			
Data as of 11.10.2020 11:15			
Positive/Confirmed	5213		
Hospitalized	469	9.00%	
ICU Admissions	89	1.71%	
Deaths in Confirmed			
Cases	185	3.55%	
Probable Cases	518		
Deaths in Probable			
Cases	5		

Cases Reported to ODH		
Data as of 11.10.2020 14:00		
Positive/Confirmed	247,260	
Hospitalized*	21,037	8.51%
ICU Admissions*	4086	1.65%
Deaths in Confirmed		
Cases	5212	2.11%
Probable Cases	14,222	
Deaths in Probable		
Cases	335	
*** ** 10 10 11 1		

^{*}Hospitalized & ICU includes confirmed & probable

Descriptive Statistics for Stark County Confirmed Cases

Gender			
	Confirme	Deaths	
Male	2260	43.4%	95
Female	2916	55.9%	90
Unknown	37	0.7%	0
Total	5213		185

Ethnicity			
	Hispanic	Non-Hisp	Unknown*
Count	178	3071	1964
%	3%	59%	38%

Race					
			Asian/Pacific		
	White	Black	Islander	Other	Unknown*
Count	3258	479	27	194	1255
%	62%	9%	1%	4%	24%

^{*}Unknown counts includes refused to answer responses

Illness Information for Stark County Confirmed Cases-Cumulative Counts

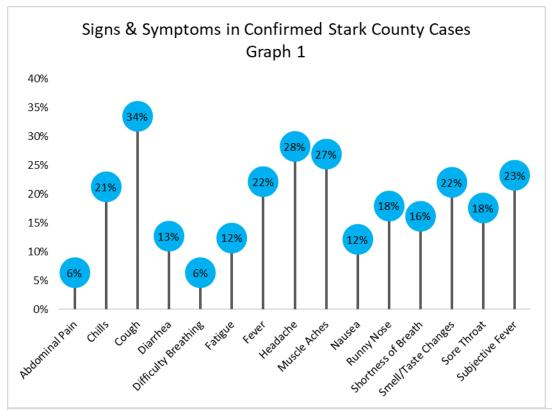
Hospitalized			
Yes	469	9.0%	
No	4709	90.3%	
Unknown	35	0.7%	

If hospitalized, in ICU?		
Yes	89	19%
No	380	81%

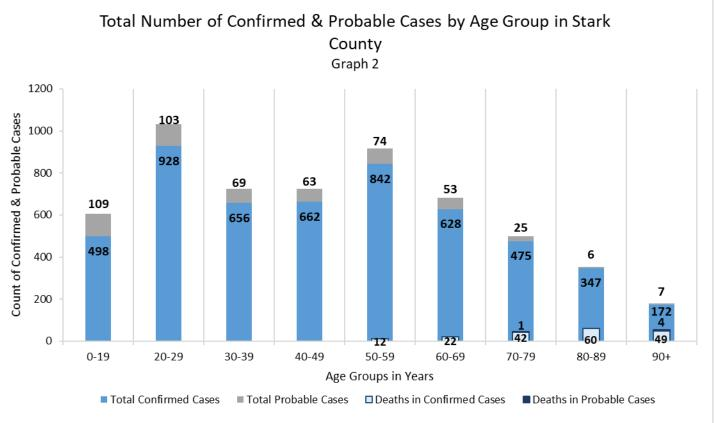
Pre-existing Conditions			
Yes	1745	33%	
No	3468	67%	

Discharged from Hospital			
ICU	63		
Other 266			
Campa and a many bandis abarrand dua			

Some cases may be discharged due to death.

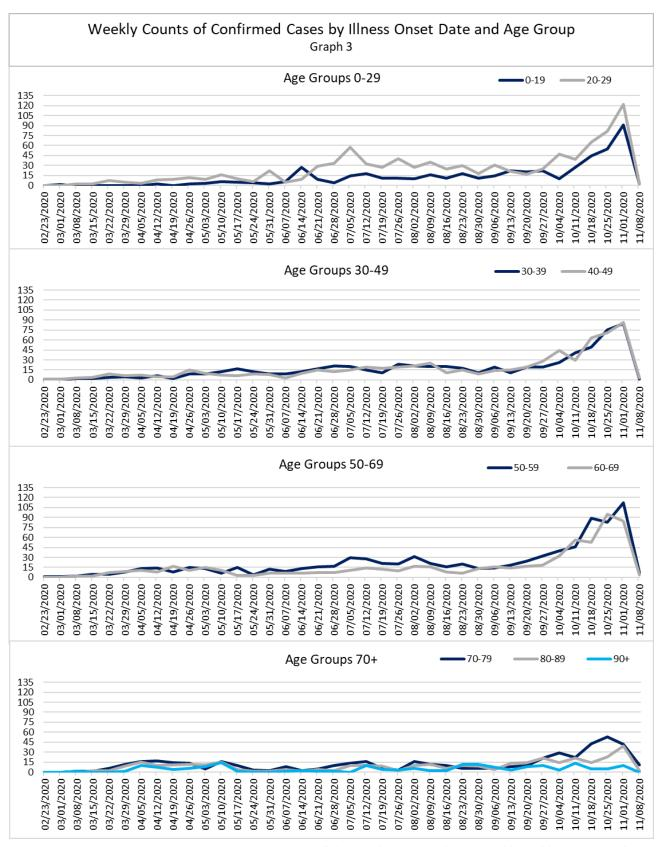


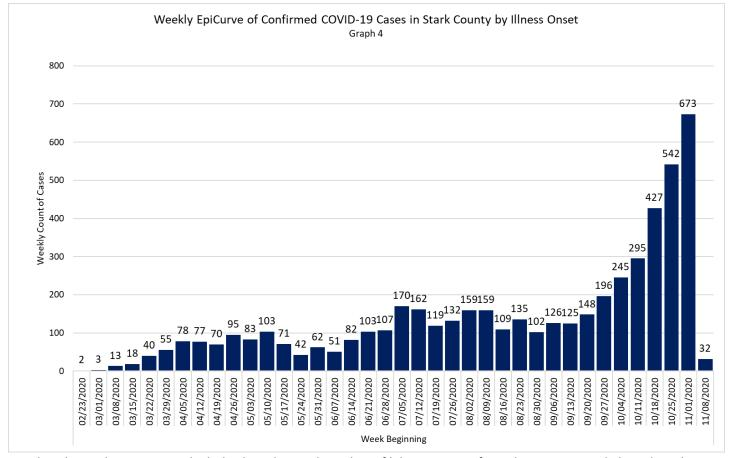
Graph 1 shows the incidence of signs and symptoms reported in confirmed cases of COVID-19 in Stark County. Two symptoms that are similar are subjective fever where in a patient felt feverish and fever in which is defined as a fever of >100.4F (38C). Additional symptoms may be added in the future as prevalence increases.



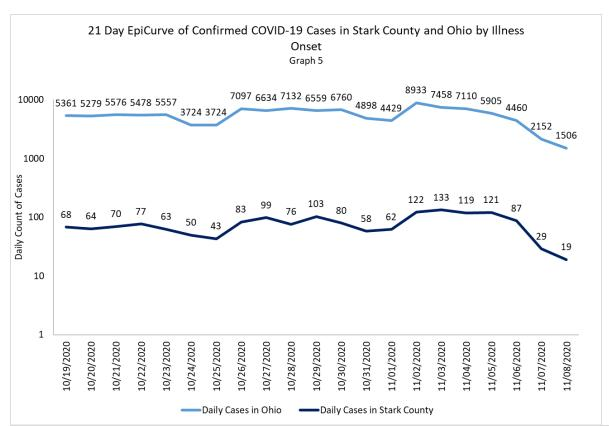
Graph 2 shows the cumulative number of laboratory-confirmed and probable cases and deaths in those cases by age group. There are nine probable cases and five confirmed cases in which date of birth is currently unknown and not shown in graph above.

Graph 3 shows a breakdown of confirmed cases by week by age groups. There are nine probable cases and five confirmed cases in which date of birth is currently unknown and not shown in graph above. As with all data contained in this report, caution is advised when looking at the past 2-3 weeks of data due to delays in testing results.

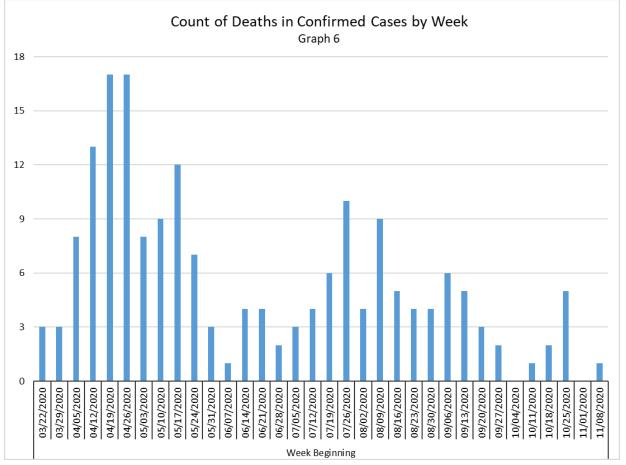




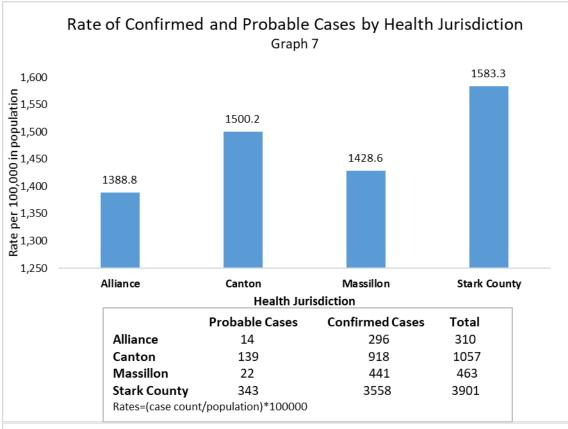
Graph 4 shows the EpiCurve which displays the total number of laboratory-confirmed cases per week, based on the illness onset date for Stark County. If the illness onset date is not available, the earliest known date is utilized, which could include the date the specimen was collected, the date of the test results or the date reported to the local health department. Counts will change as additional information is collected. Stark County's first confirmed case reported an illness onset date of 2/25/2020. This data only includes data up until 11:15 am on 11/10/2020.



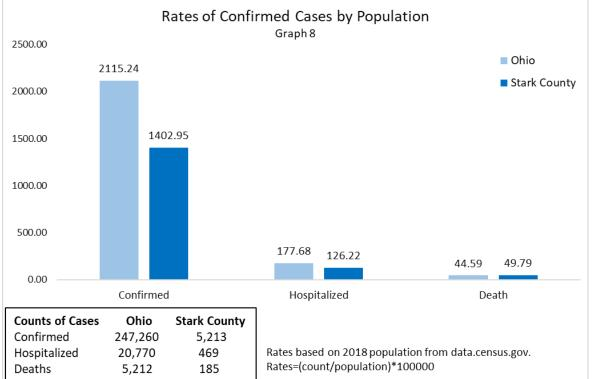
To help highlight short-term daily changes, Graph 5 shows daily counts of laboratory confirmed cases for a 21-day period.



Graph 6 is a breakdown of death counts in laboratoryconfirmed cases by week in which the death occurred. Includes only deaths reported to the local health department as of 11:15am on 11/10/2020. This isn't an automated process which is why it may be a week or longer for a death to be documented.

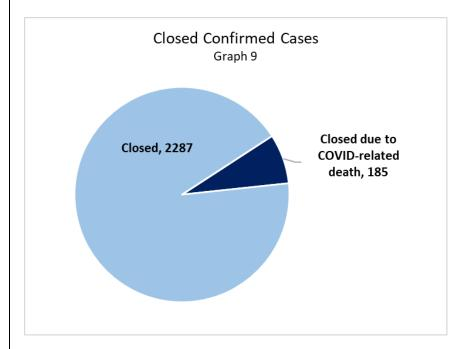


Graph 7 shows the rate of cumulative confirmed and probable cases by Stark County jurisdictions. Alliance, Canton and Massillon jurisdictions covers those within those particular city limits. **Stark County** jurisdiction covers all other areas outside of those three city limits. Rates calculated by 2018 population census data.



Graph 8 shows the rates dependent on the 2018 population in Ohio and Stark County. This graph works to compare cases in different populations by normalizing the cases per 100,000 persons.

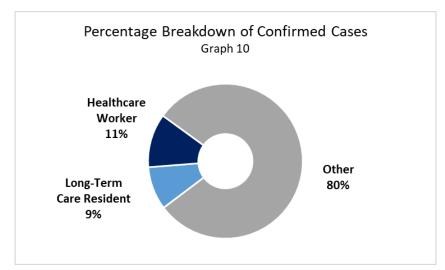
- Ohio's rate of laboratory confirmed cases is 1.5x higher than those in Stark County.
- Ohio's rate of laboratory confirmed cases who require hospitalization is 1.4x higher than Stark County's rate.
- Stark County's rate of death due to COVID-19 complications is 1.1x higher than Ohio's rate.



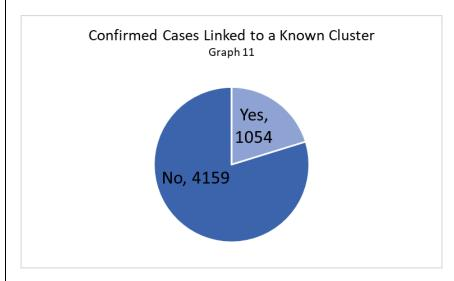
Graph 9 is the counts of confirmed cases closed or closed due to death. Stark County has a total of 2472 cases closed of which 185 (7.5%) are due to death.

Cases can be closed for the following reasons:

- The person passed away. Can be either COVID-related or not COVID-related.
- Symptoms have resolved in that case.
- The person is no longer being followed by the local health department.



Graph 10 shows a breakdown of categories in confirmed cases. Healthcare workers account for 11% of the confirmed cases while long-term care residents account for 9% of confirmed cases. The remaining 80% do not belong in either of those categories. The percentages are based off of those that were affirmatively indicated to be either a healthcare worker or long-term care resident.



A cluster is defined as 2 or more cases with a common time and place of exposure. In Stark County, commonly these are work place, congregate living or family event/party settings. Additionally, cases that were exposed to original case members of the cluster and they subsequently became ill are also then linked to the original cluster.

Background from www.cdc.gov: Coronavirus disease 2019 (COVID-19) is a respiratory illness that can spread from person to person. The virus that causes COVID-19 is a novel coronavirus that was first identified during an investigation into an outbreak in Wuhan, China.

Confirmed

• Meets confirmatory laboratory evidence. NOTE: Asymptomatic infections are reportable as confirmed cases.

Probable

- Meets clinical criteria AND epidemiologic linkage with no confirmatory laboratory testing performed for SARS-CoV-2; OR
- Meets presumptive laboratory evidence AND either clinical criteria OR epidemiologic linkage; OR
- Meets vital records criteria with no confirmatory laboratory evidence for SARS-CoV2.

Counts and rates are based on date of illness onset. If onset date is unknown, the earliest known date is utilized. Any rates based on counts less than 10 are considered unreliable and caution should be exercised when interpreting. Due to testing restrictions, data may be skewed. Report compiled by Canton City Public Health.

Data is sourced from: coronavirus.ohio.gov, ODH data warehouse, and census.gov. "These data were provided by the Ohio Department of Health. The Department specifically disclaims responsibility for any analyses, interpretations or conclusions."

For information regarding test priorities, please visit: https://coronavirus.ohio.gov/static/docs/COVID-19-Testing-guidance.pdf

For information regarding testing sites, please visit: https://coronavirus.ohio.gov/wps/portal/gov/covid-19/testing-ch-centers/

For more information on long-term care facilities including breakdown by facility and by resident/staff, please visit: https://coronavirus.ohio.gov/wps/portal/gov/covid-19/dashboards/long-term-care-facilities/mortality

For information on Restart Stark, including guidance and resources for Stark County, please visit: <a href="https://coronavirus-response-stark-county-resources-stark-county-new-response-stark-county-resources-stark-county-new-response-stark-county-new-resources-stark-county-new-response-stark-county-new

For information on the Ohio Public Health Advisory System, please visit: https://coronavirus.ohio.gov/wps/portal/gov/covid-19/public-health-advisory-system/

For information on testing Statewide, please visit: https://coronavirus.ohio.gov/wps/portal/gov/covid-19/dashboards/key-metrics/testing